COLLECTIVE ACTION AND POST-COMMUNIST ENTERPRISE:

The Economic Logic of Russia's Business Associations

William Pyle Middlebury College



The National Council for Eurasian and East European Research 910 17th Street, N.W. Suite 300 Washington, D.C. 20006

TITLE VIII PROGRAM

Project Information*

Principal Investigator:	William Pyle
Council Contract Number:	819-11g
Date:	September 28, 2005

Copyright Information

Scholars retain the copyright on works they submit to NCEEER. However, NCEEER possesses the right to duplicate and disseminate such products, in written and electronic form, as follows: (a) for its internal use; (b) to the U.S. Government for its internal use or for dissemination to officials of foreign governments; and (c) for dissemination in accordance with the Freedom of Information Act or other law or policy of the U.S. government that grants the public access to documents held by the U.S. government.

Additionally, NCEEER has a royalty-free license to distribute and disseminate papers submitted under the terms of its agreements to the general public, in furtherance of academic research, scholarship, and the advancement of general knowledge, on a non-profit basis. All papers distributed or disseminated shall bear notice of copyright. Neither NCEEER, nor the U.S. Government, nor any recipient of a Contract product may use it for commercial sale.

^{*} The work leading to this report was supported in part by contract or grant funds provided by the National Council for Eurasian and East European Research, funds which were made available by the U.S. Department of State under Title VIII (The Soviet-East European Research and Training Act of 1983, as amended). The analysis and interpretations contained herein are those of the author.

Executive Summary¹

Drawing on a unique set of surveys, this article explores the question of whether Russia's post-communist business associations are generally antithetical to or supportive of the broad objectives of economic restructuring. Contrary to the most widely cited analysis as to the purposes of collective action in the business community, the survey evidence demonstrates that association members have embraced market-adapting behaviors at greater rates than non-members. The responses of both firms and associations, moreover, suggest that the associations themselves may, at least in part, be directly responsible. These findings point to the conclusion that in contemporary Russia the net returns to collective action in support of market development are high relative to those for purposes that are less benign.

¹ My research has received generous support from the National Council for Eurasian and East European Research, the International Research and Exchanges Board, the William Davidson Institute, Middlebury College and the Fulbright-Hays Fellowship program.

Since the collapse of the Soviet Union and the formal introduction of markets, a significant percentage of Russian firms have helped form and/or joined business associations. Our estimates suggest that more than one-third of Russia's manufacturing firms are now members of at least one of these voluntarily comprised, non-commercial organizations; a substantial share of non-members benefit from some of their services as well. And even though indications are that their economic influence has grown of late, relatively little has been written about them and how their activities affect the Russian economy.

Given that they operate at the interface of the state and the private business sector – wellcovered territory in both the social science literature and popular press – this may seem a bit surprising. Certainly, some attention has been given to a small number of politically prominent associations and the waxing and waning of their influence at the highest levels of government. But generally not a great deal is known, in any comprehensive sense, about the organized business community's activity, particularly below the federal level.2 In particular, little is known about the types of firms that join and the nature of the services that they receive. Are the aims of associations and their members generally antithetical to or supportive of the broad objectives of economic restructuring?

The answer here engages a larger question about the post-communist development of market supporting institutions. While much attention has been focused on why they may or may not have been fully or consistently promoted by public policy, less has been given to collective

² Of course, a great deal has been written about the motivation and impact of the oligarchs (Guriev and Rachinsky, 2005; Hellman, 1998; Hoffman, 2002), an ill-defined class of wealthy business people, who have periodically, but not consistently, cooperated in the pursuit of shared interests. We do not consider them here since our focus is on formal organizations for collective action in the business community. We should note, however, that many of those that have been identified as leading oligarchs in today's Russia have become prominent patrons of leading business associations.

responses at the grassroots level.3 If, indeed, market-supporting institutions are valuable and Russia began its transition poorly endowed, it is not un-natural to expect that private actors may have organized for their provision. On the other hand, if markets pose a survival threat to some enterprises or, at the most, offer them only limited opportunities, it would not be surprising to find that some organizations have grown up to frustrate their development or modify their outcomes. Given the evidence available to date, it has not been possible to determine which story better characterizes formalized collective action in Russia's business community. This article, however, presents recently collected survey data that allows us to draw this distinction. The conclusion, we feel, carries important implications for development policy, which may be confronted by questions of whether to inhibit or facilitate the organization of business interests.

Business Associations: Two Views

We can partly attribute the prior inattention to Russian business associations to the absence of official data on their numbers, membership rolls and activities. This lack of information, needless to say, has made their collective purpose less than clear. But our relative ignorance may also have resulted, somewhat counter-intuitively, from their objectives seeming to be all too transparent. The apparent perception among many, at least, has been that these organizations effectively serve as vehicles for promoting narrow, rent-seeking interests. This preconception is not all that surprising. After all, the notion that the parochialism of business organizations undermines the public interest has long been deeply ingrained in the social sciences. No less a liberal than Adam Smith offered cautionary words as to the free assembly of business people:

³ A particularly noteworthy exception is Frye's study (2000) of self-governing organizations in Russia's nascent commodity, currency and stock markets.

People of the same trade seldom meet together, even for merriment and diversion, but the conversation ends in a conspiracy against the public ... [T]hough the law cannot hinder ... [this] assembling together, it ought to do nothing to facilitate such assemblies... (1976)

More recently, Mancur Olson extended Smith's perspective to considerations of macroeconomic development. In *The Rise and Decline of Nations*, one of the most comprehensive assessments of the relationship between institutions and growth, he argues that the marginal effect of increased activity by organized business (and other "distributional coalitions") is economically significant and negative.⁴ Specifically, he touches on at least three reasons as to why "organizations for collective action" in the business community undermine a country's ability to allocate resources effectively.⁵

Business organizations, for one, facilitate the rent-seeking foreseen by Smith. They invest

in redistributive activities (e.g., lobbying and cartelization) and thus divert resources from

investments that generate new wealth (e.g., in human and physical capital).6 For another,

business organizations retard the introduction of new technologies. By producing

disproportionate changes in members' production costs, innovations may require costly

bargaining over the collective's new pricing and output policies, thus rendering it more averse to

change than an individual firm. Organized business interests, moreover, often lobby for bailouts

⁴ It would be wrong to argue, however, that Olson never recognized that such organizations could "mak[e] the pie that society produces larger." Although he downplays this point in *The Rise and Decline of Nations*, in *The Logic of Collective Action* (1965) he describes how many interest associations endure by providing "selective services," some of which may be by-products of their lobbying activity and could be construed as net welfare enhancing: His later research, however, makes clear that he feels that any social welfare gains associated with these activities are swamped by the social losses of their rent-seeking.

⁵ Not surprisingly, this general perspective was espoused in the Soviet Union as well. The entry on business associations (*coio361 npednpuhmameneŭ*) in *The Great Soviet Encyclopedia* (1976) describes them as "bourgeois organizations that unite capitalists ... so as to increase profitability, trample the rights of workers, do battle with foreign competitors, and manipulate foreign and domestic policies in the interests of monopolistic capital." Author's translation.

⁶ Olson actually makes the point that so long as "distributional coalitions" reduce the economy's output by a fixed amount per period, efforts to redistribute wealth reduce an economy's level of income at any particularly point in time but not its growth rate over time.

for failing firms and thereby slow the flow of resources to the most dynamic enterprises. Lastly, business organizations often try to protect rents by opposing trade liberalization, which can result in losses to social welfare for reasons related to Ricardian comparative advantage and the weakening of competitive pressures.

In his final book, *Power and Prosperity*, Olson adapts this basic framework to the postcommunist world. He locates the source of Russia's poor economic performance within the community of former state-owned firms, which, realizing how ill-prepared their inherited assets left them for competitive markets, collectively lobbied for massive bailouts.⁷ The subsequent flow of subsidies slowed the rational re-allocation of resources and fed hyperinflation, thereby undermining the country's macroeconomic performance.⁸ Although he does not detail the activities of specific business associations, his implication is clear.⁹ Organized business can be just as destructive in the post-communist context as it is elsewhere.

Much of the social science literature on business associations in Russia steers clear of judgments about their economic impact (Hanson and Teague, 2005; Kubicek, 1996; Sulakshin and Romanikhin, 2003), generally arguing that they have been ineffective advocates for business in an environment in which both civil society remains prone to political control and personal

⁷ Just as Olson (1982) argued that a cataclysmic event like a world war could greatly weaken a country's interest coalitions and thus pave the way for subsequent growth, his later work (2000) traces the roots of China's impressive growth record during the last two decades of the twentieth century to Mao's Cultural Revolution, which destroyed "the countless cliques engaged in covert collective action and other insider lobbies."

⁸ Olson's point here echoes an argument made by Wilson (1973) about the provenance of business organizations in the United States. Wilson points out that the periods of high growth in organized business activity coincide with the rise of both organized labor and government antitrust activism at the turn of the century and later during the Great Depression. In other words, business organizations grow up during periods of crisis when rents are threatened. Unger and van Waarden (1999) make a similar point on the basis of the Dutch experience.

⁹ Olson does specifically reference the rent-seeking efforts of Civic Union, a party closely associated with the Russian Union of Industrialists and Entrepreneurs, an association of "red directors" who lobbied for various forms of subsidies in the first half of the 1990s.

connections persist as the important channels for exercising influence.¹⁰ But in this, they do not depart from the basic Olsonian perspective that business organizations for collective action are fundamentally geared toward lobbying. Indeed, similar approaches and conclusions characterize assessments of business associations elsewhere in post-communist Europe (McMenamin, 2002; Orenstein and Desai, 1997).

The perspective that we have described so far, while not in any sense misguided, suffers from being too limited. For while it has long been recognized that business associations can and do pursue objectives that benefit their members to the net detriment of society, more recent research has highlighted how, particularly in countries with weak states, they also provide members with services that create net social benefits (Doner and Schneider, 2000). Indeed, across many contexts, they have been credited with resolving complex collective action problems and disseminating information related to technologies and the reliability of potential trade partners (Bennett, 1996; Rauch, 2002; Schaede, 2000; Woodruff, 1998, World Development Report 2002).

A common theme linking many of these services is associations' role in the transmission of knowledge, be it ultimately embodied in (1) capital, as new technologies introduced into the production process, (2) workers, as new skills received through training, or (3) managers, as new information about relevant markets. The connection here is not particularly surprising, for economists have long recognized that markets, on their own, tend to under-provide knowledge. Being non-rival and, often, non-excludable, it is difficult for single actors to appropriate all potential social returns that accrue to investment in its generation. Thus without a collective solution, there may well be "under-investment" in developing new technologies, training

¹⁰ Although far from being the focus of his article, Frye (2002) presents evidence, without commenting on potential social welfare effects, that membership in a Russian business association is strongly associated with success in influencing legislation at the regional and local levels.

workers and uncovering valuable information about the identities and reliability of potential trade partners. In the context of strong and reliable governments, public institutions may mitigate, or even solve, these problems. But where public institutions are weak and/or ineffective, collective solutions may be more apt to come from the private sector (Doner and Schneider, 2000; World Development Report 2002).

Indeed, there is some evidence from Russia as well as other transition countries that, to at least some degree, business associations have filled a post-communist institutional void. Recanatini and Ryterman (2001) demonstrate that members in Russia experienced less of a decline in output than non-members in the early 1990s, postulating that the former faced lower costs of learning about the identity and reliability of potential trade partners. Using data from five post-communist countries, Johnson et al. (2002) find that members in associations that disseminate information about prospective trade partners are more likely both to provide trade credit to their customers and to switch to a more price-competitive supplier. Building on their work, Pyle (2005a) shows that even when controlling for pre-existing inter-firm communication, business association membership is positively associated with the dissemination of information about contractual disputes. Members, moreover, are shown to face lower transaction costs when confronting an arrears problem with customers (Pyle, 2005b). However, the evidence that associations contribute meaningful value to post-communist markets is not overwhelming. Indeed, several respected commentators have questioned whether associations have played much of a role in mitigating market failures either in Russia (Hendley et al., 2000) or elsewhere in the region (Broadman et al., 2004; Hendley and Murrell, 2003).¹¹

¹¹ Hendley *et al.* (2000) note, for instance, that although 28% of the enterprises they surveyed in 1997 reported belonging to a business association, only 3.5% used them to check on the reliability of potential customers; similarly, a small percentage of firms reported relying on associations' services to resolve transactional problems.

These last studies notwithstanding, the suggestion that associations may have important objectives unrelated to lobbying suggests that evaluating the nature of their economic impact is more complex than perhaps previously thought. The activity of business associations in Russia, as elsewhere, should thus be understood within the context of two dimensions, which, for the purposes of shorthand, we might refer to as "market-supporting" and "rent-seeking."

Two Dimensions in the Russian Context

Conceptualizing the activity of Russian business associations within such a twodimensional space has parallels within the literatures on the behavior of both individual firms and commercial business groups. Based on the stocks of physical and relationship capital inherited from the Soviet system, Gaddy and Ickes (2002) describe the Russian enterprise's choice during the transition as one between adaptation to the competitive market and nurturing relationships with government officials.¹² Across most sectors of the economy, the former strategy, they argue, requires substantial investments in physical and human capital and the development of new trade linkages, so as to compensate for the economically irrational pattern of economic organization and resource allocation inherited from the Soviet system. The latter strategy, which they demonstrate has been quite popular, points in the direction of rent-seeking and investments in the perpetuation of the soft budget regime.¹³ Huber and Wörgötter (1998) describe a similar strategy set when distinguishing between types of Russian commercial

¹² The authors clarify that these strategies are not mutually exclusive; rather a firm will choose to invest in the two such that their marginal returns are equal. Initial conditions, however, predispose many firms to concentrate almost exclusively on one activity or the other.

¹³ Gaddy and Ickes suggest that this strategy has become the foundation of a "virtual economy" in which a large "value subtracting" segment of the economy is propped up through a web of subsidies, which ultimately emanate from the country's large energy sector.

networks.¹⁴ Some "entrepreneurial" networks, they contend, are profit oriented, open to foreign capital and new members. Others are oriented toward "survival," and are composed of firms that are doubtful of their prospects in a liberalized market and, hence, are geared toward rent extraction and promoting policies that limit new entry.¹⁵

Where do Russian business associations fit in this two dimensional space? How supportive are they of economic restructuring and adaptation to the market? And how much akin are they to distributional coalitions? *Ex ante*, the answers to these questions are not obvious. Deduction alone does not point clearly down one or the other path. Russian markets have been held back by the absence of well-functioning institutions and Russian firms, in need of investment and new trade ties, have as a result been harmed. The potential social value embodied in a collective solution that supports economic restructuring would thus appear to be great. On the other hand, in an environment of insecure property rights and murky policy-making processes, the potential returns to creating a redistribution-oriented lobby could promise high returns as well. Although organizations could embody and aggressively pursue both aims, it is also possible that micro-level disincentives to support any collective objective (*e.g.*, the temptation to free ride on the provision of public goods) render the new associations largely ineffective regardless of their apparent aim.

¹⁴ The authors define networks as a hybrid organizational form between hierarchy and market in which either capital or trade based ties among firms create a set of connected exchange relationships that control business activities.

¹⁵ Perotti and Gelfer (2001) are somewhat ambivalent in their assessment of where financial industrial groups (FIGs) should be placed within this two-dimensional space. They present data suggesting that bank-led FIGs reallocate capital away from their cash-rich enterprises in a manner suggestive of an internal capital market. They acknowledge, however, being unable to distinguish whether these flows represent a type of collective solution to institutional deficiencies (*e.g.*, problems of contracting and informational asymmetries) that produces a more efficient allocation of resources or a mechanism for majority shareholders to extract rents from cash rich firms.

We are thus confronted with questions that can only be answered empirically. But to date, there have been no comprehensive studies of the membership and activities of Russian business associations. Some of the research cited earlier has been based on surveys in which firms have been asked no more than a couple questions about membership in a business association (Pyle, 2005a; Hendley *et al.*, 2000, Recanatini and Ryterman, 2001). Other studies that have been less data-centric (Hanson and Teague, 2005; Kubicek, 1996; Lehmbruch, 1999; Sulakshin and Romanikhin, 2003;) have tended to focus on a limited number of high profile case studies.¹⁶ The existing research has only been able to offer an impressionistic or "tip of the iceberg" view of the business association community. To answer our questions, therefore, we must rely upon several recent surveys conducted by the author. These will be described in a subsequent section. But first, we will briefly review what is known about the historical development of business associations in Russia.

Evolution of the Community of Business Associations

Many of the first Russian associations grew up to promote the interests of cooperatives and other small-scale entrepreneurial ventures permitted during the *perestroika* era. Others were founded during the pre-1992 period by large state enterprises that, as centralized coordination of economic activity diminished, sought ways to both maintain pre-existing inter-firm ties (networks) and represent collective interests *vis à vis* public officials. Former government ministry officials, unsure of how to use their institutional knowledge in the post-planning era, established a number of the first associations (Lehmbruch, 1999). Indeed, many firms are reputed

¹⁶ Lehmbruch (1999) offers the most comprehensive and sophisticated analysis. Her case study of the trade associations in the timber industry acknowledges their role in providing informational and consulting services to members but argues that they primarily served as vehicles for maintaining access to public officials in the inter-firm competition for rents.

to have joined more to avoid alienating powerful figures than to help them address their major concerns (Sulakshin and Romanikhin, 2003). Still other associations were set up to support the development of new branches of the economy, such as banking.

According to existing accounts, with a few exceptions, many of these first associations were neither well organized nor clear in purpose. Few, for instance, held regular congresses with members. Indeed, some were used as "pocket associations," "non-profit" vehicles to promote the financial interests of the individuals that founded them. There were several noteworthy exceptions, including the two business associations that to this day remain the most developed and influential, the Russian Union of Industrialists and Entrepreneurs (*RSPP*) and the Chambers of Commerce and Industry (*TPP*).

Under the leadership of Arkady Volsky, *RSPP* initially developed as an alliance of "red directors" that offered, at most, measured support for market reform. Indeed, in 1992, it led a lobbying effort calling for wage and price indexation, foreign investment restrictions, cheap energy and subsidized credits for its members – all to put the brakes on the liberalization and stabilization agendas of the Gaidar government (McFaul, 1993; Hanson and Teague, 2005). With respect to privatization, they supported transfers to sitting directors rather than outside owners and successfully lobbied for "Option Two" to be added to the Chubais program.

By 1994, *RSPP* had developed a network of affiliated associations to provide information, consulting and legal and accounting services to its members throughout the country. And at the federal level, its "expert" institute actively participated in the drafting of the state's economic programs and was consulted on bills before the Duma. After 1998, *RSPP*'s federallevel organization attracted some of the leading oligarchs into leadership roles, making it decidedly more pro-market in orientation. During the Putin years, it has received perhaps the

10

greatest amount of attention for not having aggressively defended one of its biggest patrons, Mikhail Khodorkovsky, in the Yukos affair (Hanson and Teague, 2005). Generally, though, both its regularized lobbying and service provision have gone un-noticed by commentators. Below the federal level, in particular, where its legally independent affiliates represent *RSPP*'s interests in all of the country's territorial subjects, we have little sense of the respective bodies' aims and impact.

Like those of *RSPP*, the legally independent Chambers of Commerce and Industry are multi-branch associations that draw in members from a wide range of economic sectors. Now numbering 169, they have been uniquely constituted through a special 1993 law guaranteeing their independence from state bodies and broadly circumscribing their mission to the creation of favorable conditions for Russian business. The *TPP* also stands out within the community of business associations for being able to trace its roots directly back to a communist-era institution, the Chamber of Commerce and Industry of the Soviet Union, which worked with the Ministry of Trade to promote exports and imports with countries outside the communist trading bloc. For good or ill, the *TPP* thus inherited a set of physical and human assets that has shaped its development path in the post-communist era. But despite the organization's geographic reach within and outside the country, it has generally maintained a low profile. Although this changed somewhat with the election of Yevgenii Primakov to become the federal Chamber's President in 2001, almost nothing has been written about *TPP*'s activities, particularly in the regions.

The reforms launched in 1992 also gave rise to a wave of national-level branch organizations as well as a number of other sector-specific as well as multi-branch organizations that operate at the regional and territorial levels. The lack of a comprehensive registry has rendered accurate accounting of their numbers impossible.¹⁷ But available information suggests they trended upwards in the latter half of the 1990s and, subsequently, during the Putin years.¹⁸ Unsurprisingly, they have been disproportionately concentrated in Moscow (*Rossiiskiie obedineniia predprinimatlei*, 2001).

Business Association Surveys: Membership Rates and Characteristics

In light of the lack of comprehensive sources of information about their composition, activities and impact, the author designed three surveys to be administered by the Levada Analytical Centre between November 2003 and July 2004. First, to assess membership rates in business associations across firms of different size and industrial branch, a screening survey of 1353 enterprises was carried out in 48 territorial subjects (*i.e.*, over half) of the Russian Federation. Respondents were asked only to identify the firm's ownership type and whether or not it (or a representative of its management) was a member of a business association. If a

¹⁷ In an interview with the author, the Director of the Department for Cooperation with Business Associations at the Chamber of Commerce of the Russian Federation commented that there may be as many as 5000 different business associations registered across Russia.

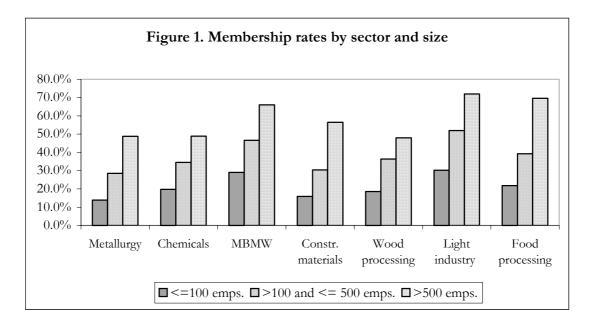
¹⁸ With the exception of the Law "On Chambers of Commerce and Industry," there is no encompassing legal framework regulating associations' registration and activity. They may register at the federal or sub-federal levels as one of four organizational-legal forms: public organization (общественная организация), non-commercial partnership (некоммерческое партнерство), association (or union) (ассоциация (союз)), or chamber of commerce (торгово-промышленная палата). All-Russian "public organizations" must register with the federal Ministry of Justice but their inter-regional, regional and local counterparts register with the Ministry of Justice offices in the relevant federal subject. Oblast and territorial Chambers of Commerce follow a similar pattern. Other associations register with authorized state agencies in the jurisdiction in which they operate. Depending upon the legal status under which they register, business associations may face entirely different restrictions upon their activity. Those registered as associations or unions, for instance, cannot offer services for a fee, leaving their financing almost exclusively dependent on member dues. The members of associations registered as public organizations (общественная организация) cannot be juridical persons unless they themselves are public organizations. And members of unions or associations cannot be physical persons if they are not founders of the association. Since some small businesses are registered as physical and not as juridical persons, this requirement necessarily limits the development of their membership base. Indeed, the absence of comprehensive legislation leads some associations to choose seemingly inappropriate organizational-legal forms. The Professional Union of Moscow Entrepreneurs registered under a special law designed to address labor-management relations and the unionization of workers. Currently, the non-commercial partnership organizational form offers the legal framework most conducive to growth and, indeed, has become the most popular form in which to register (Rossiiskiie obedineniia predprinimatlei, 2001).

member, they were then asked to provide the association's name. By construction, slightly under half of the respondents were to employ between ten and one hundred workers, with the rest having workforces in excess of one hundred; they were, as well, to be distributed roughly equally across geographic space and seven non-energy-related industrial branches.¹⁹

The mean and median sizes of the respondents were 485 and 130 employees, respectively. A small minority of those surveyed, 6.8%, reported being municipal or state enterprises; the others were private. Overall, 34.2% of the respondents reported being a member of at least one business association, while 6.7% reported being in at least two.²⁰ With respect to specific associations, as we suspected, membership rates in a Chamber of Commerce or an affiliate of the *RSPP* were the highest, 15.2% and 7.8%, respectively. By branch, membership rates ranged from a low of 27.0% in metallurgy to a high of 44.6% in light industry. As shown in Figure 1, in each of the branches, membership rates increase in the size of the firms such that, overall, the rate in firms with over 500 employees (57.6%) substantially exceeded that in firms of under 100 (21.4%).

¹⁹ For those with more than one hundred employees, we surveyed equal numbers across branches. But within each branch, we sought the distribution with respect to employment represented in the national firm registry supplied by *Goskomstat*. For instance, the same numbers of firms were surveyed in the chemical and metallurgical industries but the latter group included a relatively higher proportion of enterprises with over 500 employees. Using local business registries, firms were then selected at random to fulfill the regional, branch and size quotas.

²⁰ Just 1.2% reported belonging to more than two. Of the private firms, 35.0% belong to at least one association; the membership rate of the state or municipally owned enterprise was less, 23.9%.



This screening survey was used as the basis for a more detailed survey of 606 firms conducted from May to July in 2004. Once again, the objective was to achieve roughly equal distribution across branches within the context of a regionally balanced sampling. But here, by construction, half of the firms were to be members of associations and half were not. The screening survey's findings of membership rate variation across branches and employment size were used to weight the sample's distribution of members and non-members across these two dimensions.²¹ In addition to standard firm-specific information -- *e.g.*, organizational history, ownership structure, size and performance measures, perceived barriers to business operations, *etc.* – the survey asked firm managers a series of questions about their interaction with business

²¹ So, for instance, the ratio of members to non-members in the sample was relatively high in light industrial firms with over 500 employees and relatively low in those with under 100 employees in the metallurgical sector. To fulfill the regional, branch, size and association membership quotas, firms were selected for this survey at random from the participants in the initial screening survey. In the event of a refusal, another firm with similar characteristics was selected from the screening survey to replace it. And if no firms remained that matched the required characteristics, the surveying organization randomly selected firms on the basis of lists compiled from alternative sources of information. In all, 506 firms from the original screening survey responded to the large questionnaire; the remaining 100 were drawn from other sources. The participation rate among those firms that had been in the screening survey was 68%; for those selected from outside the context of the screening survey, the rate was 42%.

associations. Some of these latter questions were directed at all firms and some were only designed to be answered by members of associations.

A third survey, administered at the same time to the directors of two hundred business associations, asked questions relating to the organization's origin, membership, finances, internal governance, density, services and interaction with public officials.²² Without an official registry of business associations, a variety of sources were used to generate a sample of active associations. A primary objective here was to achieve adequate representation of multi-branch as well as branch-specific organizations in those industrial sectors in which we were sampling firms.²³ An effort was also made to include associations representing regional units across the country and at different jurisdictional levels – federal, regional and municipal.²⁴ Finally, given the large percentages of firms that reported in the screening survey belonging to different Chambers of Commerce and affiliates of *RSPP*, roughly proportionate numbers of both were included in the sample. The distribution of years over which the surveyed associations were founded is recorded in Figure 2A.

Who Is and Is Not a Member?

Of the 280 business association members in the larger survey, 68.6% reported belonging to just one, 21.8% to two, and just under 10% belong to three or more. These firms, we found,

 $^{^{22}}$ Density refers to the extent to which the association's membership includes all firms in a particular sector, geographic region, *etc.* For example, for a sector-specific business association, one measure of density would be the share of total output in the sector that its members account for.

²³ The construction of the sample was carried out in association with personnel at the Coordinating Council of Employers' Associations of Russia, an association of Russian business associations. Online and published sources were used as well as consultations with experts inside the community of business associations.

 $^{^{24}}$ The final breakdown is as follows: 131 multi-branch associations with 73 of these operating at the level of a territorial subject (republic, *krai*, *oblast'*, *etc.*), 53 at the more narrowly defined "territorial" level (city, *raion*, *etc.*) and 5 encompassing the entire Federation; of the 69 sector-specific associations, 39 operated at the federal level and the remainder within smaller jurisdictions.

were a bit more likely than non-members to have been privatized (60.7% and 50.3%, respectively), and a bit less likely to have been *de novo* enterprises (35.0% and 42.0%) or wholly state (or municipally) owned (3.6% and 6.4%).²⁵

We asked enterprise directors a series of questions about the two associations most important to their enterprise. In Table 1, we provide a breakdown of the types of associations to which the respondents belong. Among the economic sectors that we surveyed, the Chambers of Commerce (*TPP*) and the network of affiliates of *RSPP* can claim relatively high national membership rates. Specifically, we find that 46.7% of our member-respondents belong to a regional or territorial *TPP* while 16.9% have joined *RSPP*'s independent, sub-national organizations. Roughly one-quarter, or 26.8%, are members of a multi-branch association other than *RSPP* and *TPP*. Roughly a third, 32.4%, report being members of branch associations, the plurality of which belong to national-level associations.

	% of all associa	tions mentioned
Russian Union of Industrialists		
and Entrepreneurs (<i>RSPP</i>)	12.8%	
Regional		9.8%
Territorial		3.0%
Chamber of Commerce and Industry (<i>TPP</i>)	35.2%	
Regional		27.9%
Territorial		7.4%
Iulti-Branch*	21.9%	
All-Russian		5.7%
Regional		11.5%
Territorial		4.6%
Franch	26.5%	
All-Russian		12.8%
Regional		8.7%
Territorial		4.9%
Other or no type specified	4.1%	

Table 1. What are the two most important associations to which you belong?

²⁵ A small number of firms in the survey were "enterprises without the creation of a juridical person."

As for why firms do not currently belong to an association, some explicitly cited resource constraints. In addition to the 19% who referenced "insufficient time," just over 10% cited the "high cost of membership dues." Overall, the median annual due paid by members amounted to roughly \$200, but there is a great deal of variation; a number of firms, moreover, report also making additional contributions in both cash and kind.

In addition to those that reported not belonging because they found the time and/or dues prohibitive, half of non-members explicitly (50.6%) stated that they did not think that association membership would in any way be useful for their businesses and an almost equally large number (39.6%) responded that they believed that they could address their problems more effectively on their own. Our evidence suggests that not being a member is rarely the result of ignorance; only 8.6% of current non-members reported being unaware of business associations and their activities. A small percentage of non-members, 2.1%, reported being in the process of applying.

Among the surveyed firms, 11.6% report having been a member of an association to which they no longer belong.²⁶ Of these, roughly one-third (31.9%) left due to the perceived inability of the association to represent the firm's interests before public officials (either through general lobbying or direct participation in the legislative process); roughly one in six (15.9%) expressed a general sense that the services offered by the association were inadequate. Equal numbers (10.1%) report discontinuing membership because of either policy disagreements or the association's dissolution. And a comparatively small percentage, 8.7%, report being unable to

²⁶ Two-thirds of these firms were members of at least one association at the time of the survey.

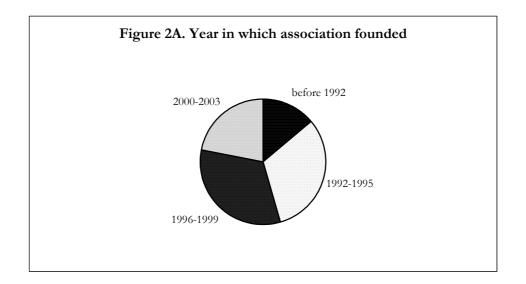
afford the association's dues. Finally, 5.8% of firms report having left an association explicitly because they were joining another association. This suggests a relatively low level of churning and not a great degree of competition among associations for members.

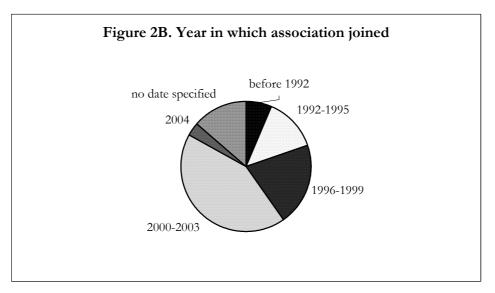
There is little evidence that associations are terribly exclusive. Indeed, only one current non-member in our survey reported having been denied admission to an association. And of current members only one-sixth reported knowing about a situation in which an association to which they belong dropped a member. Most of these cases, roughly three-quarters, related to financial issues (not paying dues or declaring bankruptcy) while a much smaller number related to the violation of the association's standards or business ethics. And only ten percent of members knew of even a single circumstance in which a firm wanted to enter but was not given the opportunity. Of these, the applicant's poor reputation and known violation of business ethics was the specific response cited the most frequently.

The years during which firms report having joined can be used to provide a sense of how flows into associations have changed across time.²⁷ As we can see in Figure 2B, a small minority reports having entered associations (to which they continue to belong) in the Soviet era. After 1992, entry has been steady but seems to have picked up during the Putin years. Indeed, the single biggest annual spike in membership occurred in 2000.²⁸ Putting together the small number of reported membership terminations with the joining dates leads us to conclude that there has been a noteworthy increase in membership in business associations during the Putin era.

²⁷ Of course, this metric offers only an imperfect picture of inflows and how they might have changed over time. Because we neither observe firms nor associations that no longer exist, our measure as to inflows is more downwardly biased the further in the past we look.

²⁸ This finding is at odds from Wilson's observation (1973) based on data from the United States that net flows into associations are counter-cyclical. The recent upward spike in membership appears is particularly characteristic of branch associations; over half of the respondents that reported belonging to one have joined since 2000.





Members' Behavior

Having provided a brief overview of the surveys, we now return to our question as to whether the activity of associations is generally antithetical to or supportive of the broad objectives of economic restructuring. The multiple instruments allow us to approach the question from the perspective of both firms and associations. We begin with the former and proceed on the assumption that the manner in which members' behavior differs from that of non-members offers insight into the nature and purposes of organizations to which they belong.²⁹

Olson's writing actually provides a framework, of sorts, for distinguishing the types of behavior germane to our question. As mentioned above, *The Rise and Decline of Nations* notes three ways in which interest associations in the business community slow a country's economic development: (1) they divert resources to rent-seeking and thus, *ceteris paribus*, away from investments that could enhance the economy's productivity; (2) they retard the introduction of new technologies; and (3) they oppose the liberalization of trade flows.³⁰ If the population of Russian business associations is geared toward the sorts of behavior envisioned by Olson, we would expect those objectives to be reflected in the behavior of members, either because associations themselves promote it or because they attract firms that are independently so inclined, or both.

But this is not what we observe. Using firm-level indicators that capture the sorts of behavior that Olson predicted at the association level, the members of Russia's business associations do not appear to represent the distributional coalitions that he envisioned. As demonstrated in Table 2, association members are more likely to have engaged in actions typically interpreted as restructuring in response to the introduction of market incentives or changing market conditions. In the three years prior to the survey, greater percentages report having made investments in their workforce and capital stock. Moreover, association members

²⁹ Organizations, it is true, may amount to more than the sum of their parts; and the motivation and objectives of member businesses conceivably could differ from association's management (Moore and Hamalai, 1993). For associations that are voluntary, and many of which are successfully attracting new members, this does not seem as likely.

³⁰ These behaviors, incidentally, closely resemble those that Gaddy and Ickes (2002) contend characterize the firms that comprise the value-destroying segment of the Russian "virtual economy."

report having made investments in new technologies and modes of production at rates that exceed non-members. Association members also demonstrate a greater proclivity for expanding exchange relations abroad. In the three years prior to the survey, 30.5% of members had increased their exposure to foreign markets either through sales or purchases in the *SNG* or other countries. The comparable figure for non-members is only 17.1%.

	Non-members	Members	
Provided (re)training of personnel in past 3 years (%)	71.5	87.9	**
Expanded activity in foreign markets in past 3 years + (%)	17.1	30.5	**
Invested in plant & equipment (construction, capital repair) in past 3 years (%)	61.4	77.9	**
New technologies/modes of production introduced in past 3 years (%)	66.3	82.9	**
Member of commercial group (e.g., FIG, holding, etc.) (%)	19.0	25.0	
De novo enterprise (%)	42.0	35.0	
Employees	360.2	811.1	**
Capital utilization rate (%)	68.2	69.4	
Level of competition (inde over 3-year period) ++	3.86	3.87	
Age of director	47.5	49.6	*
+ Increased purchases or sales in either the SNG countries or elsewhere			

** Using chi-square test of association or t-test on equality of means, difference significant at 1% level; * difference significant at 5% level.

Although these comparisons do not necessarily establish that associations are themselves the cause of these differences, the consistent relationship between membership and dynamic, market-adapting behaviors strongly suggests that business organizations have not become a refuge for firms preoccupied by frustrating the growth of markets or modifying their outcomes. Of course, it would be natural to surmise that the relationships we observe between association membership and evidence of restructuring is being driven by some third variable whose influence could be controlled for using regression analysis. For instance, we might expect that enterprise size, shown to be related to association membership, also is related to investment behavior and involvement in international trade.

We thus examine this possibility in a series of probit regressions investigating the correlates of firm restructuring:

$$\Pr(\mathbf{y}_i=1) = \Pr(\beta_0 + \beta_1 \mathbf{B} \mathbf{A}_i + \beta_2 \mathbf{F}_i + \varepsilon_i > 0) = \Phi(\beta_0 + \beta_1 \mathbf{B} \mathbf{A}_i + \beta_2 \mathbf{F}_i), \quad (1)$$

where $y_i=1$ if the firm engaged in a particular restructuring strategy in the three years prior to the survey; BA_i is a dummy variable that takes on the value of one if the firm reports belonging to at least one business association; F_i represents a vector of other firm-specific variables; and $\Phi(\bullet)$ is the normal cumulative distribution function.

Many of the firm-specific characteristics that we include are typically controlled for in studies of restructuring during the post-communist transition. Although researchers have turned up noteworthy differences in the determinants of enterprise in Eastern Europe and the CIS countries, a number of studies from across the region have highlighted the positive association between restructuring and private ownership, a greater ownership role for outsiders (particularly foreigners) and more robust competition (Djankov and Murrell, 2002). Firm-specific controls thus include subjectively determined measures of both the level of competition faced by the firm over the prior three-year period and the influence exercised by various groups of owners (government bodies, enterprise management, non-management workers, other Russian individuals and firms, and foreigners). We also include a dummy variable capturing whether the firm was created as a *de novo* enterprise, as opposed to having roots in the communist economy; this acts as a rough proxy for the firm's age. In addition to the control for business association membership, we include a dummy for membership in a commercial group (*e.g.*, a holding company or financial industrial group) hypothesizing that it may facilitate restructuring by

reducing inter-firm transaction costs (Perotti and Gelfer, 2001). Additional controls are included for the director's age, the firm's sector as well as for its size (in terms of employment) and capital utilization rate in 2001.

Table 3 presents strong evidence that membership in a business association is strongly and positively associated with restructuring-type behavior even after controlling for other firm characteristics. Over the previous three years, association members were roughly ten percent more likely to have invested in plant and equipment and thirteen percent more likely to have invested both in new technologies and worker training. Finally, they were eight percent more likely to have expanded exports or imports. All of these relationships were statistically significant at the 5% level at least.

Table 3. Restructuring behaviors during previous three years						
	Invested in plant and equipment (e.g., capital repair)	Invested in new technology /modes of production	Invested in worker training	Expanded trade relations within SNG or abroad		
Member of business association	0.098**	0.132***	0.131***	0.080**		
	(2.21)	(3.26)	(3.69)	(2.02)		
Member of commercial group (e.g., FIG, holding, etc.)	0.032	0.130***	-0.006	0.040		
	(0.60)	(2.77)	(0.12)	(0.86)		
De novo enterprise	0.073	0.143***	-0.042	0.093**		
	(1.50)	(3.27)	(1.07)	(2.03)		
Log employees (2001)	0.084***	0.068***	0.049***	0.091***		
	(4.68)	(4.07)	(3.30)	(5.88)		
Capital utilization rate (2001)	0.000	-0.000	0.001	-0.000		
	(0.63)	(0.05)	(0.82)	(0.48)		
Level of competition (index of average over period)	0.032	0.016	-0.016	0.017		
	(1.58)	(0.87)	(0.94)	(0.92)		
Age of director	-0.006***	-0.003	-0.003**	-0.005***		
	(3.05)	(1.64)	(2.01)	(2.65)		
Ownership controls	Yes	Yes	Yes	Yes		
Sector controls	Yes	Yes	Yes	Yes		
Prob > chi2	0.0000	0.0000	0.0000	0.0000		
Number of observations	536	533	536	521		
Pseudo R-square	.1780	.1000	.1567	.1613		

The findings in Table 3, which highlight the correlates of changes that took place over a three-year period, are reflected in measures current capital stock quality. Association members utilize technologies that exceed domestic branch averages at almost twice the rate of non-members. Members, moreover, engage in international trade at higher rates. Over one-quarter of members export to the *SNG* countries and/or other foreign markets, compared to roughly one-sixth of non-members. The disparity is even greater with respect to imports.³¹

The consistency of these results is striking. Clearly, associations' members seem to be engaged in behaviors that suggest greater adaptation to markets than non-members. At least in the context of this stage of the post-communist transition, this finding would seem to call into question Olson's hypothesis that the primary motivation of business associations is to suppress competition and/or push for governmental modification of markets' outcomes.

The strong association between membership and restructuring could be interpreted as a reflection of membership's value. The dissemination of information and knowledge, after all, be it relating to investments in physical or human capital or market opportunities in distant locales, is a role that has been attributed to business associations in other contexts (Doner and Schneider, 2000). But it is also possible that firms of a particular type self-select into associations. That is, the relationships that we observe in Table 3 may be the product not of the association itself but of an unobserved variable that influences both association membership and restructuring

 $^{^{31}}$ At the time of the survey, greater percentages of members reported selling their output to (72.1% and 57.4%) and purchasing inputs from (73.6% and 50.9%) trade partners in the national market outside their immediate locale.

strategies.³² In other words, we still are confronted by a question of whether the apparent "business association effect" is the result of organized business, *per se*, or the businesses that organize.

Member Services: Innovation and Investment

One way of addressing this question is through a direct assessment of the associations' activities. In Table 4, we present responses from the questionnaire directed to the managers of business associations. Of the two hundred surveyed, slightly over half reported offering some services related to innovation and investment in 2001. By 2004, the rate had climbed to nearly two-thirds.³³ The specific services cited by association members can be roughly divided into two types – those that involve the direct provision of information and those in which the association facilitates contacts between and among different economic actors. With respect to the former, roughly half of associations report "providing information about new technologies and equipment," while a third assist in evaluating the effectiveness of new technologies. With respect to the latter, significant percentages of associations report playing roles in organizing and administering exhibitions related to new technologies and in helping to develop collaborative research relationships with foreign and domestic partners. Associations also facilitate financing of investment by arranging meetings of their members with investors and by providing recommendations for firms seeking financing.

³² In more technical terms, we may be confronting selection bias -i.e., when the regressor is correlated with the residual term. If this is the case, than any regressor correlated with the unmeasured factor will end up proxying for it.

³³ Note that the increase in the rate of associations offering these services may be a product of the way in which the sample was created as much as, or perhaps more than, it reflects an overall trend in business association activity. That is, an effort was made to include only those associations among the most active in 2004. If a similar criterion had been used in 2001, we may have observed rates of service provision similar to those found for 2004.

In an interview with the author, an officer of the St. Petersburg Union of Entrepreneurs reported how his organization facilitates the functioning of capital markets by helping to mitigate information asymmetries between external investors and member businesses. In particular, he described how foreign investors have approached their association with a general interest in investing in the regional economy but feeling constrained by the difficulties associated with identifying worthy firms. This particular association, founded during the *perestroika* years and having since grown into one of the *oblast*'s largest, provides consulting services to many of its

	% of associations		How importan members (1-5 scale)	
	2001	2004	2001	2004
Did / does your association offer any services related to innovation and investment?	54.5	66.5		
Did / does your association provide any of the following	services?			
Provide information about new technologies and equipment	45.5	54.0	3.8	4.2
Assist in organizing and administering exhibitions relating to new technologies	40.0	48.0	3.8	4.1
Assist in developing collaborative relationships with Russian and foreign firms engaged in innovative activities	39.5	47.5	3.7	4.0
Assist in evaluating effectiveness and new technologies	30.0	35.5	3.7	4.0
Provide consulting services relating to application of new technologies, equipment, etc.	31.0	35.0	3.7	3.9
Assist in joint research and development projects	24.5	28.5	3.6	3.9
Provide assistance in receiving credit (provide collateral, recommendation, etc.)	28.0	37.0	3.6	4.1
Assist in accessing resources from local and regional budgets for enterprise development	29.5	36.5	3.6	4.0
Organize mutual crediting	13.0	16.5	3.0	4.0
Assist in attracting investment (Russian and foreign) by organizing bilateral meetings of businesses and investors, etc.	35.5	45.5	3.8	4.2

members, most of which are small and medium-sized enterprises. The association's officers thus get to know these firms well and are thus able to identify for external investors those that are reliable and have good prospects. The reputational capital that a large, well-established organization can put at stake may be sufficient to convince external investors that the association's incentives to provide reliable information are properly aligned.

Tables 5A and 5B provide confirmation from firms as to the receipt of these types of services. Of association members, 11.5% reported receiving services from associations relating to investment. Of these, the provision of assistance in securing credit by providing a recommendation to an external lender was cited the most frequently. And assistance in the organization of meetings with investors was mentioned, as well, by over one-third of these firms. It is thus perhaps not surprising that of those firms that reported having made investments in the previous three years, members of associations report having utilized financing from a Russian bank at higher rates: 50.9% to 42.0%; non-member firms were more likely to have used retained earnings: 93.0% to 86.7%.³⁴ This evidence is consistent with the proposition that associations play a role in collecting and disseminating information in a way that mitigates search costs, information asymmetries and contract enforcement problems.³⁵ With respect to external financing, this may be the result, in part, of some associations formally including as members both manufacturing enterprises and financial institutions. Indeed, of members reporting having invested in their plant in the previous three years, 56.3% of those whose association also included at least one bank as a member received a bank loan.

³⁴ Both these differences are significant at the 10% level. Gaddy and Ickes (2002) argue that the value subtracting enterprises in the "virtual economy" benefit from less transparency in their operations, making them less likely recipients of external finance than enterprises that have adapted to the market.

³⁵ Macaulay's seminal work on relational contracting (1963) notes associations' important role in improving information flows in the United States.

We should note that Table 5A also reveals that one-fifth of association members that report having received "investment-related" services purportedly received help acquiring financial resources from regional and local budgets. However, among firms that had invested in the previous three years, members of associations were no more likely to have used public

Table 5A. Investment-related services received from business associations				
	% of firms that invested in past 3 years			
Business association members that have used associations to receive	11.5			
Of those that used associations' services, percentage that used them for				
Providing collateral or recommendation to secure credit	44.0			
Assisting in the organization of meetings with investors	36.0			
Providing general consulting services related to investment activity	24.0			
Helping acquire financial resources from regional and local budgets	20.0			

Table 5B. Innovation-related services received from busine	ess associations
	% of firms that introduced new technology /modes of production in past 3 years
Business association members that have used associations to receive	28.0
Of those that used associations' services, percentage that used them for	
Information on trade fairs, exhibits	78.5
Assisting in organization of and participation in trade fairs, exhibits in Russia an abroad	40.0
Assistance in developing collaborative relations with Russian and foreign enterprises to develop new equipment, materials, modes of production	24.6
Assistance in evaluating effectiveness of new innovations	12.3
Consulting with respect to adapting new technologies	18.5
Help in coordinating joint research	21.5
Information on new technologies, equipment and materials	46.2

resources to finance investment activity.³⁶ So even though some report that associations facilitate access to public monies, these services do not appear to give member firms any greater access than non-member firms to public financial flows.

Table 5C. How, in general, do specialists at your firm learn about new technology,

	Non-members	Members	
Trade fairs and exhibitions	80.1	87.1	*
Russian business partners	63.4	60.3	
Foreign business partners	18.5	35.3	**
Scientific/research institutes, laboratories with which collaborate	23.1	39.2	**
Business associations	6.5	22.8	**
Consulting firms	3.2	9.1	*
Russian competitors (e.g., when see their output)	35.6	44.0	
Foreign competitors (e.g., when see their output)	12.0	25.0	**
Specialist journals and internet	75.5	81.9	
** Difference significant at 1% level; * significant at 5%	ó level.		

Of member firms that report having introduced new technologies and modes of production in the three years prior, 28% report having been assisted by business associations. As can be observed in Table 5B, associations play an important role with respect to organizing and disseminating information on trade fairs and exhibitions. Indeed, in Table 5C we observe that large percentages of both members and non-members learn about new technologies by attending such fairs – with members reporting benefiting from them at a slightly higher rate. Based on the firms' own reporting, associations also directly provide information on new technologies, equipment and materials or provide consulting services relating to their adoption. Indeed, among

³⁶ Of association members that had engaged in capital repairs in previous three years, 6.9% report receiving financing from regional or local "organs of power." The comparable figure for non-members is 7.0%.

firms that had introduced new technologies and production processes, members are much more likely to have learned about them directly from a business association. Non-members, however, do sometimes receive such services as well but at a much lower rate.

We should note here that with respect to offering services to non-members, associations report having adopted different models. Over half (52.9%) provides a greater range of services to members than non-members. And of these, roughly one-half do not provide any services to non-members. The remainder, which includes substantial percentages of the regional and local Chambers, formally makes the same array of services available to all firms.³⁷ No matter what the model, however, the prevailing norm is for non-members to pay more.³⁸ Indeed, in a number of cases, members of some associations receive services at a marginal price of zero, particularly if dues payments are current, the firm participates actively in the life of the association or a particular service is deemed particularly critical to the firm's well-being.

As can also be observed from Table 5B, associations play a role in bringing economic actors together, providing assistance both in developing collaborative relations and coordinating joint research. Although there is no evidence that business association members learn about new technologies from their business partners in Russia at greater rates than non-members, Table 5C does show that among those that have introduced new technologies, members are more likely to have benefited from the services of consulting firms and scientific-research institutes. Members are also more likely to benefit from the technological spillovers received from their exposure to foreign firms (either as competitors or business partners).

³⁷ A small number of respondents to our survey reports not offering services.

³⁸ Of those that report servicing non-members, roughly one-third of the services they provide are extended to nonmembers.

Member Services: Working Training and Recruitment

In Table 6, we observe that two-thirds of the associations surveyed report having provided services relating to the training and recruitment of personnel. Well over half offers programs focusing on specialists (*e.g.*, managers and engineers) and consider them among the most critical services they offer. A somewhat smaller percentage sponsors programs geared toward skilled workers.

Table 6. Services related to training and rec	ruitmen	t of pers	onnel	
	% of associations		How imp members	
	2001	2004	2001	2004
Did / does your association offer any services related to training and recruiting personnel?	56.5	65.5		
Did / does your association provide any of the following specifi	ic service	s?		
Assistance in (re-) training of specialists (engineers, managers, etc.)	49.5	56.5	3.9	4.3
Assistance in (re-) training of skilled workers	33.5	40.5	3.6	4.0
Assistance in the selection/recruitment of personnel	30.5	36.0	3.3	3.9
Certification of personnel	16.0	19.5	3.4	3.7
Conducting seminars for the staff of business (workers) associations	41.0	50.0	3.9	4.3

As was true of investment and technology-related services, the responses of association managers seem to reflect an assessment that associations are playing an increasingly influential role in the life of firms. More associations, that is, report offering these services at the time of the survey than in 2001. And a greater percentage describes those services as being extremely important to their members. This assessment would seem to be confirmed by the responses of firms. As is laid out in Table 7A, over one-quarter of association members that engaged in

worker training in the previous three years relied on associations for some form of assistance in the general areas of either training or recruitment. The associations' managerial training programs were the most popular. But non-trivial numbers reported using associations for training skilled workers as well.

As we see in Table 6, associations' role in helping firms find workers and formally verify their quality is not as great. Roughly a third of the associations provide assistance in recruiting workers; and just over one-sixth provides assistance relating to worker certification. Moreover, association managers that do provide these services do not seem to regard them as critical to their members as the training programs. Indeed, members themselves confirm that the use of associations for recruitment purposes has not been widespread. And it is not clear that members have used associations for this purpose any more than non-members.

In many cases, firms that have recently expanded their workforce have relied on other third parties for recruitment (see Table 7B). Roughly one sixth of association members that fall into this category report having used private employment services when recruiting new managers (or another category of worker), a rate that exceeds that of non-members by a factor of three. Much larger percentages of these expanding firms use government employment centers or informal referrals for recruiting workers of different types.

Member Services: Facilitating New Trade Relations

We lastly turn to the manner in which associations may be facilitating the development of new trade relationships, both with customers and suppliers. As we noted earlier, association members are more likely to interact with trade partners outside their immediate locale, both domestically and abroad. And just within the past three years, business association membership

Table 7A. Training and recruitment-related services received from business associations				
	% of firms that invested in worker training programs within past 3 years			
Business association members that have used associations to receive	20.4			
Of those that used associations' services, percentage that used them for				
Assistance in organizing training of specialists (engineers, managers)	79.6			
Assistance in organizing training of skilled workers	42.6			
Assistance in recruitment / selection of personnel	20.4			
Certification of personnel	25.9			

	Managers		Managers Technical personnel / engineers		3 years)? Skilled workers		Unskilled workers	
	Non-	Member	Non-	Member	Non-	Member	Non-	Member
Independently through enterprise's personnel office	19.8	25.3	30.2	38.5	52.1	53.8	46.9	60.4 *
Government employment centers	15.6	15.4	20.8	30.8	39.6	41.8	37.5	45.1
Private employment services	4.2	14.3 *	5.2	16.5 *	6.3	16.5 *	2.1	12.1 **
Business associations	0.0	4.4 *	1.0	2.2	2.1	2.2	0.0	3.3
Advertisements using mass media ("want ads")	24.0	23.1	30.2	40.7	45.8	52.7	37.5	46.2
Informal recommendations	43.8	46.2	58.3	50.5	52.1	48.4	36.5	30.8
Didn't recruit worker type ** Difference between membe	26.0 rs and no	25.3 on-member	10.4 rs signifi	12.1 cant at 1%	3.1 level; *	4.4 significant	8.3 at 5% le	4.4 evel.

was shown to be strongly associated with having developed new trade ties with either *SNG* or non-*SNG* countries. In the survey given to associations, we observe that nearly three quarters offer some combination of services relating to marketing new products.

As was true for the dissemination of information on new technologies, associations' role in organizing and publicizing trade fairs and exhibits would appear to be of some importance to the exchange of goods and services. Indeed, associations seem to consider these services among the

most critical that they offer to their members (see Table 8). Firms, moreover, confirm their value. As we can observe in Table 9, of those members that have directly received marketing- related services from associations, nearly one-half (44.1%) had received information from associations on trade fairs and exhibits and a similar percentage (39.7%) benefited directly from their assistance in organizing them. As we can observe in Table 10, large percentages of nonmembers participate as well in these events. Although association members report relying more heavily upon them to find new customers, relatively equal numbers of members and nonmembers use them to find new suppliers.

received from business as	sociations		-	-
	% of associations		How important to members (1-5 scale)	
	2001	2004	2001	2004
Does (did) your association offer any services related to market research?	61.0	71.0		
Does (did) your association provide any of the following marke	et-research i	elated serv	ices?	
Market research	39.0	44.0	3.9	4.2
Information on prices and production in various markets	50.5	60.0	4.0	4.2
Information on demand conditions in foreign and domestic markets	46.5	54.0	3.9	4.1
Assistance in search for Russian clients	48.0	58.5	3.9	4.1
Assistance in search for foreign clients	40.5	48.0	3.8	4.0
Information on trade fairs and exhibits	56.5	66.5	4.2	4.5
Assistance in organizing and participation in trade fairs and exhibits	54.5	63.5	4.3	4.5
Assistance in placing ads (on association website, in its journals, etc.)	46.0	57.5	4.0	4.3
Does (did) your association provide other services related to es	stablishing r	new exchan	ge relations	hips?
Information on reliability of prospective trade partners	43.5	52.0	3.9	4.2
Certification of goods and services	28.5	31.5	4.1	4.2
Assistance in evaluating quality of goods and services	34.5	37.5	4.0	4.4
Consultation on entering into contracts	36.5	39.5	3.7	4.1

Table 8. Services related to market	research and establishing new exchange relationships	s
received	from business associations	

Business association members that have used associations to receive	24.3
Of those that used associations' services, percentage that used them for	
Market research	33.8
Information on prices and production in various markets	41.2
Information on demand conditions in foreign and domestic markets	19.1
Assistance in search for Russian clients	30.9
Assistance in search for foreign clients	7.4
Information on trade fairs and exhibits	44.1
Assistance in organizing and participation in trade fairs and exhibits	39.7
Assistance in placing ads (on association website, in its journals, etc.)	33.8

In addition to their trade fairs, which act as a hub bringing together buyers and sellers often from distant locales, associations facilitate firms' search for new trade partners by directly disseminating information on specific actors and general market conditions. Roughly half of associations, for instance, report providing services related to "market research" and, more specifically, to production, pricing and demand conditions in output markets. Roughly half of associations, as well, offer direct assistance in the search for new clients, both foreign and domestic. Table 9 demonstrates that non-trivial numbers of firms are consumers of these services. And Table 10 shows that roughly 10% of all firms identify new customers and suppliers with information directly received from business associations.

In addition, some of the information services that associations provide are designed to mitigate problems of identifying both the quality of goods and the reliability of prospective trade partners. As we see in Table 8, a number of associations try to address potential customers' difficulties with verifying the quality of goods and services by providing informal consulting services or more formal certification services. In an interview with the author, an official at the

Chamber of Commerce and Industry of the Russian Federation described these certification services as the most important provided by the network of Chambers throughout the country.

Table 10. Which of the following mechanisms do you use for finding new customers and suppliers?						
	Customers			Suppliers		
	Non-members	Members	N	Non-members	Members	
Participation in trade fairs and exhibitions	44.5	57.6	**	47.2	51.5	
Advertisements	58.0	60.6		54.7	53.2	
Business associations	7.4	12.8	*	9.0	12.9	
Support of ministries and other governmental bodies	12.3	8.4		8.3	7.1	
Participation in tenders and competitions	37.5	37.3		27.5	26.8	
Approaching prospective trade partners directly	64.8	65.3		73.8	67.3	
Approaching personnel of other enterprise that may have information	s 49.2	47.8		58.5	49.6	>
Conducting market research	45.5	50.7		33.0	41.5	×

** Difference significant at 1% level; * significant at 5% level. Firms were asked to rank on a scale of 1-5 the importance of the various mechanisms (with 5 representing "extremely important"); a response was considered positive if the respondent ranked it as "4" or higher.

Table 11. To whom do you turn (if anybody) to receive information on the reliability/reputation of potential customers and suppliers?

	Custor	ners		Suppl	iers	
	Non-members	Members		Non-members	Members	
Directly to personnel of other enterprises that may have information	70.4	68.1		77.3	77.9	
Business associations	2.7	18.5	**	3.7	20.2	**
Private marketing/consulting firms	12.7	12.1		12.0	12.8	
Banks	17.9	27.0	*	11.3	17.4	*
Government officials	24.4	27.4		21.0	20.2	
Other	12.0	13.3		9.3	11.6	
** Difference significant at 1% level; * sign	nificant at 5% leve	1.				

Over half of the associations reported providing information on the reliability of prospective trade partners. As we can see in Table 11, these services are either made available to or accessed by association members to a much greater extent than non-members.³⁹ Whereas members and non-members both use business associations to identify new customers in relatively large numbers, only the former seem to have access to associations for information about trade partners' prospective reliability. This finding is at least suggestive that this sort of information may be used as a "selective incentive" to motivate members' support of other services.

In resolving problems of identifying both the identities and potential reliability of potential trade partners, we observe that firms also rely upon other third parties as informational intermediaries. In this respect, we observe that members of business associations are a bit more likely to rely upon banks to help assess potential partners' reliability. This finding is consistent with evidence presented earlier that association members have privileged access to banks for financing, possibly because banks are often, themselves, members of associations. We also observe in Table 11 that although a number of firms continue to rely upon government officials to mitigate information problems in markets, members and non-members do not appear to differ with respect to access to them.

Enterprise Performance

So far we have only considered the relationship between business associations' services and enterprise behavior without addressing whether or not those services, which are supplied disproportionately to members, have a disproportionate impact on members' performance.

³⁹ A relatively large number of respondents noted turning to parties other than those listed. Roughly half of these responses were either a variant of "our own protection service" or "we have our ways."

Although it is possible that the investment and knowledge dissemination that associations have promoted over the three year period may not appear in contemporaneous performance data, we nevertheless think it useful to call attention to the survey's rather blunt measures of economic success. Of association members, 72.0% and 71.5% report an increase in output and sales, respectively, over the previous three years, compared to only 57.8% and 63.0% among non-members. And whereas 25.9% of association members note a significant improvement in economic performance over the same period, only 18.2% of non-members did.⁴⁰ When these three measures of performance are included as dependent variables in the same models considered earlier, Table 12 shows that association membership is positively and significantly associated only with output growth. Although the coefficient on the association dummy is positive in the case of sales and financial improvement, the results are not statistically significant.

Several points should be made about these results and how they compare with those presented in Table 3. The behaviors that our evidence suggests are promoted by association membership generally relate to investments that may only bring a return with the passage of time. A firm that has recently introduced a new production technology, which it learned about at an association-sponsored trade fair, may, for instance, wait several years before sales and/or profitability are affected. So the stronger relationship of membership with an investment strategy than with enhanced performance over the same period is not necessarily surprising. But even to the extent we do observe a statistically significant and positive relationship between business association membership and output, we should be cautious in the interpretation. By itself, of course, it is not evidence of a causal relationship, merely a positive association. However, given

 $^{^{40}}$ All reported differences were significant at at least the 5% level. Managers were asked to assess their financial performance over the previous three years on a 1-5 scale, with a response of 5 representing a significant improvement.

the evidence that associations do provide services that may allow members to expand faster than others, it is not unreasonable to suppose that the performance-related impact of joining the association is not entirely trivial in comparison to other factors (some of which we may not observe) that might feed into both the decision to join an association and the enterprise's performance.

	Output grew	Sales grew	Financial performance greatly improved
Member of business association	0.105**	0.052	0.060
	(2.37)	(1.15)	(1.61)
Members of commercial group (e.g., FIG, holding, etc.) De novo enterprise	0.123** (2.31) 0.023 (0.46)	0.106** (1.98) 0.049 (0.98)	0.158*** (3.41) 0.073* (1.71)
Log employees (2001)	-0.005	0.008	0.023
	(0.30)	(0.44)	(1.60)
Capital utilization rate (2001)	0.000	-0.000	-0.001
	(0.08)	(0.07)	(1.05)
Level of competition (index of average over period) Age of director	-0.025 (1.22) -0.004** (2.27)	-0.012 (0.56) -0.007*** (3.35)	-0.033** (2.04) -0.007*** (3.72)
Ownership controls	Yes	Yes	Yes
Sector controls	Yes	Yes	Yes
Prob > chi2	0.0035	0.0078	0.0000
Number of observations	528	526	532
Pseudo R-square	.0704	.0677	.1388

Perhaps most importantly, however, the weaker relationship of membership to performance measures (as opposed to behavioral strategies) does not undermine the main point that the Olsonian perspective on collective action in the business community is misplaced. Whether businesses organize more to redistribute rents or more to alleviate market failures, their ultimate objective (*i.e.*, their maximand) does not necessarily differ. What would differ, however, would be the strategies employed in achieving that objective. So, if Olson's perspective is inadequate and collective action in the post-communist business community has socially beneficial purposes, we might expect to see the effects of association membership reflected more strongly in firms' actions than in their performance.

Discussion

Earlier, we suggested that organizations for collective action in the business community could be thought of as residing somewhere in a two-dimensional space in which one axis measures the resources they devote to the redistribution of rents, while the other measures the resources they devote to the generation of new wealth. To this strategy space, we could even add a third dimension measuring the organization's impact on social welfare. If our desire effectively is to situate the community of business associations within this space, we should clarify that our interest is in accounting for their effect at the margin. That is, relative to a world in which businesses may still communicate and cooperate, we would ultimately like to asses how much the formal organization adds to the resources devoted to these two ends and how this subsequently alters social welfare. After all, some of what associations do may merely subsume activities that would have occurred otherwise, but more informally.⁴¹ Ultimately, as well, we would like to address the factors that determine the coordinates of individual associations within this three-dimensional associational space. There may, after all, be reasons for policy to facilitate (or inhibit) the organization of some interests, but not others. At this time, however, we are aware of no research that rigorously addresses this net impact of association activity, either in the post-communist context or anywhere else. And indeed here in this article, our objectives have

⁴¹ This point recalls Smith's admonition that though collusion may occur in the absence of formal organization, public policy should never facilitate that sort of inter-firm communication by making it easier to organize.

been more modest. Nevertheless, by exploiting a unique research design, which made both associations and firms the units of analysis in separate survey instruments, we addressed what we feel are two misconceptions about where and/or why the organized business community may be located in a particular region of this associational space.

The first misconception – that post-communist business associations are weak and ineffective – has been both implicit in the lack of attention that they have received in the social science literature on Eastern Europe and the former Soviet Union and explicit in most of those analyses that have addressed their impact there. One of the most convincing pieces of evidence that this is not the case in Russia is that a large number of firms have voluntarily joined their ranks, with the rate of inflow appearing to have increased in recent years. Many, moreover, report receiving services (some of which are highlighted in this article), which seem to have at least some impact on their behavior. In short, their survey responses make explicit and their willingness to absorb dues, fees and voluntary contributions implies that they have generally benefited from the association with an association.

The precise nature of that benefit goes to the heart of the second misconception. Mancur Olson's vision of associations as organizations that provide value to their members primarily through redistribution instead of wealth generation does not fare well in the face of the evidence from Russia. *The Rise and Decline of Nations* (1982) clearly points to the conclusion that the marginal impact of formalized collective action in the business community is negative. He argues that they are hostile to free trade; he concludes that they inhibit the introduction and dissemination of new technologies; and by investing resources in lobbying and, potentially, the organization of cartels, he implies that, *ceteris paribus*, they devote fewer resources to investments in human and physical capital. *Power and Prosperity* (2000) then argues that the

41

analysis holds particular relevance for the post-Soviet world. We find, however, that judged on the basis their memberships' actions, the associations that have emerged in Russia do not resemble what Olson envisioned. Their members expand their trade contacts and invest in new technologies, capital upgrades and worker training at rates that exceed those of non-members. As was explained, this finding may either be a function of some unobserved feature(s) of the firms themselves or of the direct impact of membership. Although survey evidence suggests that there is good reason to believe that to at least some degree the latter is positively and meaningfully affecting this conclusion, our questioning of the relevance of the Olsonian framework is not contingent on this being the case. Even if the differences in behavior between members and non-members are not the direct result of the business organizations' activities, it is not clear why firms that are more interested in pursuing these apparently market-adapting strategies would join organizations that are fundamentally hostile to them.

By way of conclusion, at least two important caveats are in order. First, it is possible and perhaps even probable that our findings are sensitive to the conditions prevailing in the period prior to the survey. The past half-decade in Russia has been characterized by stability and growth, much unlike the first seven or eight years of the post-communist era. One can well imagine how this may have tipped the balance from a world in which the returns from collective action to support rent seeking declined relative to those to support restructuring and market building. Stability and growth, after all, lengthen effective time horizons and should increase the expected gains from engaging in market-adapting behavior and financing market-supporting institutions.

42

Second, it should be clear by now that this article did not directly address the rent seeking services offered by associations. Lobbying and collusion tend to be less transparent, making it more difficult to assess their impact than the behaviors that were the focus here. So even though some of our evidence suggests that association members neither face less competition nor capture government officials to a greater extent than non-members, we cannot locate with any precision Russian business associations within our associational space. The fact that associations engage in a number of activities that would appear to be net welfare enhancing does not preclude that they may also be involved in others whose social impact is less benign.

These caveats both suggest directions for future research and clarify the article's ultimate message: survey responses from firms and associations alike suggest that business associations have become economic actors of consequence in post-communist Russia; in no small part, this is because they offer services broadly supportive of economic restructuring.

Sources Cited

- Bennett, Robert, 1996. Can Transaction Cost Economics Explain Voluntary Chambers of Commerce? Journal of Institutional and Theoretical Economics 152, 654-680.
- Bol'shaia sovetskaia entsiklopediia. (Great Soviet Encyclopedia), 1976. Sovetskaia entsiklopediia, Moscow.
- Djankov, Simeon and Peter Murrell, 2002. Enterprise Restructuring in Transition: A Quantitative Survey. Journal of Economic Literature 40, 739-792.
- Doner, Richard and Ben Ross Schneider, 2000. Business Associations and Economic Development: Why Some Associations Contribute More Than Others. Business and Politics 2, 261-288.
- Frye, Timothy, 2000. Brokers and Bureaucrats: Building Market Institutions in Russia. University of Michigan Press, Ann Arbor.
- -----, 2002. Capture or Exchange? Business Lobbying in Russia. Europe-Asia Studies 54, 1017-1036.
- Gaddy, Clifford and Barry Ickes, 2002. Russia's Virtual Economy. Brookings Institution Press, Washington, D.C.
- Guriev, Sergei and Andrei Rachinsky, 2005. The Role of Oligarchs in Russian Capitalism. The Journal of Economic Perspectives19, 131-150.
- Hellman, Joel, 1998. Winners Take All: The Politics of Partial Reform. World Politics 50, 203-234.
- Hendley, Kathryn and Peter Murrell, 2003. Which Mechanisms Support the Fulfillment of Sales Agreements? Asking Decision-Makers in Firms. Economics Letters 78, 49-54.
- Hendley, Kathryn, Peter Murrell and Randi Ryterman, 2000. Law, Relationships, and Private Enforcement: Transactional Strategies of Russian Enterprises. Europe-Asia Studies 52, 627-656.
- Hoffman, David, 2002. The Oligarchs: Wealth and Power in the New Russia, Public Affairs, New York.
- Huber, Peter and Andreas Wörgötter, 1998. Observations on Russian Business Networks. Post-Soviet Affairs 14, 81-91.
- Johnson, Simon, John McMillan and Christopher Woodruff, 2002. Courts and Relational Contracts. Journal of Law, Economics and Organization 18, 221-277.
- Kubicek, Paul, 1996. Variations on a Corporatist Theme: Interest Associations in Post-Soviet Ukraine and Russia. Europe-Asia Studies 48, 27-46.
- Lehmbruch, Barbara, 1999. Managing Uncertainty: Hierarchies, Markets and "Networks" in the Russian Timber Industry, 1991-1998. BOFIT Discussion Papers, No. 4.

- Macaulay, Stewart, 1963. Non-Contractual Relations in Business: A Preliminary Study. Amderican Sociological Review 28, 55-67.
- McFaul, Michael, 1993. Russian Centrism and Revolutionary Transitions. Post-Soviet Affairs 9, 196-222.
- McMenamin, Iain, 2002. Polish Business Associations: Flattened Civil Society or Super Lobbies? Business and Politics 4, 301-317.
- Moore, Mick and Laid Hamalai, 1993. Economic Liberalization, Political Pluralism and Business Associations in Developing Countries. World Development 21, 1895-1912.
- Olson, Mancur, 1977. The Logic of Collective Action: Public Goods and the Theory of Groups. Harvard University Press, Cambridge.
- -----, 2000. Power and Prosperity: Outgrowing Communist and Capitalist Dictatorships, Basic Books, New York.
- -----, 1982. The Rise and Decline of Nations: Economic Growth, Stagflation and Social Rigidities. Yale University Press, New Haven.
- Orenstein, Mitchell and Raj Desai, 1997. State Power and Interest Group Formation: The Business Lobby in the Czech Republic. Problems of Post-Communism 44:6, 43-52.
- Pyle, William, 2005a. Contractual Disputes and the Channels for Inter-firm Communication. Journal of Law, Economics and Organization 21, 547-575.
- -----, 2005b. Resolutions, Recoveries and Relationships: The Evolution of Payment Disputes in Central and Eastern Europe. Mimeo.
- Rauch, James, 2001. Black Ties Only? Ethnic Business Networks, Intermediaries, and African American Retail Entrepreneurship. In Rauch, James and Alessandra Casella (Eds.), Networks and Markets, Russell Sage Foundation, New York, pp. 270-309.
- *Rossiiskiie ob'edineniia predprinimatelei: spravochnik* (Russian Entrepreneurs' Associations: A Guide), 2001. *Institut predprinimatel'stva i investitsii*, Moscow.
- Schaede, Ulrike, 2000. Cooperative Capitalism. Oxford University Press, New York.
- Smith, Adam, 1976. An Inquiry into the Nature and Causes of the Wealth of Nations, Chicago University Press, Chicago. Originally published in 1776.
- Sulakshin, S. and A. Romanikhin, 2003. *Ot 'profsoyuza oligarkhov' k profsoyuzu tovaroproizvoditelei* (From the 'Union of Oligarchs' to the Union of Manufacturers) Voprosy ekonomiki 1, 96-103.
- Unger, Brigitte and Frans van Waarden, 1999. Interest Associations and Economic Growth: A Critique of Mancur Olson's Rise and Decline of Nations. Review of International Political Economy 6, 425-467.
- Recanatini, Francesca and Randi Ryterman, 2001. Disorganization or Self-Organization. World Bank Working Paper No. 2539.
- Wislon, James, 1973. Political Organizations. Basic Books, New York.
- Woodruff, Christopher, 1998. Contract Enforcement and Trade Liberalization in Mexico's Footwear Industry. World Development 26, 979-991.

World Development Report 2002: Building Institutions for Markets. Oxford University Press, New York.